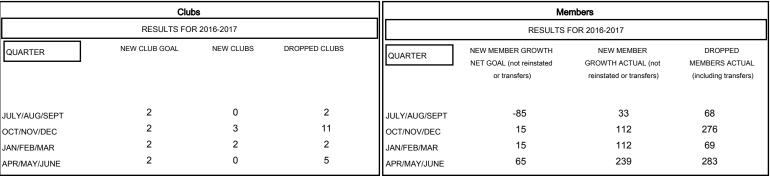


MONTHLY MEMBERSHIP PROGRESS REPORT

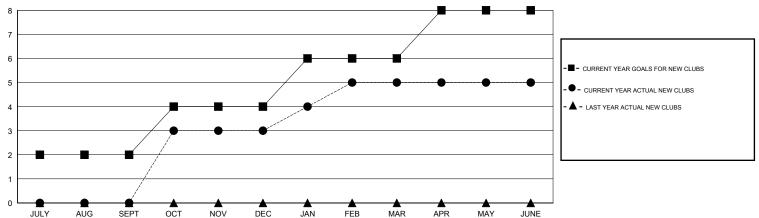
District 305 S

Results as of: 6/30/2017

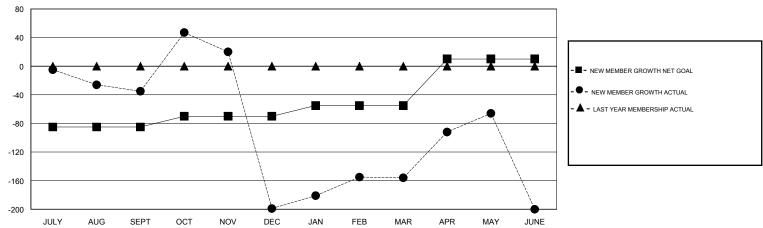




GOALS AND ACTUAL NEW CLUBS CUMULATIVE



GOALS AND ACTUAL MEMBERS CUMULATIVE



DROPPED CLUBS: 20		73 CLUBS OF 108 ADDED 1 OR MORE NEW MEMBERS	MALE	GENDER DISTRIBUTION MALE 1,169 (71.32%) FEMALE 470 (28.68%)	
DROPPED MEMBERS			LEWALL	(20.0070)	
DECEASED	0	CLICK HERE FOR CUMULATIVE MEMBERSHIP DATA	TOTAL FAMILY UNIT MEMBERS		717
CLUB CANCELLED	305				400
OTHER	390		FAMILY MEMBERS PA	YING HALF	483
TOTAL	695				